

Vector Borne Disease 2023 Surveillance Report

Summit County Public Health



Report Weeks 9 and 10 (July 16 to July 29, 2023)
MMWR Weeks 29 and 30

This report will be issued from June through October of each year (or later if West Nile Virus disease is still a concern). Surveillance will include human and veterinary cases and testing of mosquito pools in Summit County. It will also include updates from Ohio and around the nation. It will include vector-borne diseases besides West Nile Virus.

SUMMIT COUNTY SURVEILLANCE

West Nile virus testing (Table 1): During surveillance period weeks 9 and 10, there were 7 tests for West Nile Virus ordered by Summit County hospitals, none were positive.

Week(s)	# of WNV tests ordered this period	# of positive WNV tests this period	Cumulative # of tests ordered this season	Cumulative # of positive tests this season	Percentage of positive tests
Weeks 1 & 2: 5/21 to 6/3	3	1	3	1	33.3%
Weeks 3 & 4: 6/4 to 6/17	5	0	8	1	12.5%
Weeks 5 & 6: 6/18 to 7/1	4	0	12	1	8.3%
Weeks 7 & 8: 7/2 to 7/15	14	1	26	2	7.7%
Weeks 9 & 10: 7/16 to 7/29	7	0	33	2	6.1%
Weeks 11 & 12: 7/30 to 8/12	-	-	-	-	-
Weeks 13 & 14: 8/13 to 8/26	-	-	-	-	-
Weeks 15 & 16: 8/27 to 9/9	-	-	-	-	-
Weeks 17 & 18: 9/10 to 9/23	-	-	-	-	-
Weeks 19 & 20: 9/24 to 10/7	-	-	-	-	-
Weeks 21 & 22: 10/18 to 10/21	-	-	-	-	-

Note: Reporting may not be completed each week. Numbers will be updated when reports are received

Lyme disease testing (Table 2): There were 110 diagnostic test series performed for Lyme disease during Weeks 9 and 10. 14 tests were positive and no additional tests are pending. For information about Diagnosis and Testing, visit this link: https://www.cdc.gov/lyme/diagnosistesting/index.html.

Week(s)	# of Lyme tests ordered this period	# of positive Lyme tests this period	Cumulative # of tests ordered this season	Cumulative # of positive tests this season	Percentage of positive tests
Weeks 1 & 2: 5/21 to 6/3	39	13	39	13	33.3%
Weeks 3 & 4: 6/4 to 6/17	81	11	120	24	20.0%
Weeks 5 & 6: 6/18 to 7/1	103	10	223	34	15.2%
Weeks 7 & 8: 7/2 to 7/15	108	13	331	47	14.2%
Weeks 9 & 10: 7/16 to 7/29	110	14	441	61	13.8%
Weeks 11 & 12: 7/30 to 8/12	-	-	-	-	-
Weeks 13 & 14: 8/13 to 8/26	-	-	-	-	-
Weeks 15 & 16: 8/27 to 9/9	-	-	-	-	•
Weeks 17 & 18: 9/10 to 9/23	-	-	-	-	1
Weeks 19 & 20: 9/24 to 10/7	-	-	-	-	-
Weeks 21 & 22: 10/18 to 10/21	-	-	-	-	-

Reported Vector-borne diseases in 2023 (Table 3): As of July 29, there were 117 reported cases of Lyme disease; 16 were confirmed and 99 were suspected status. There were also 2 reported cases of Ehrlichiosis / anaplasmosis, 1 suspected case of Dengue and 5 confirmed cases of Malaria among Summit County residents.

	Confirmed	Suspected	Notes
Tick-borne diseases:			
Babesiosis	0	1	
Ehrlichiosis / anaplasmosis	1	1	
Lyme disease	16	99	2 Probable
Powassan virus disease	0	0	
Rocky Mountain spotted fever	0	0	
Mosquito-borne diseases:			
Chikungunya	0	0	
Dengue	0	1	
Eastern equine encephalitis	0	0	
LaCrosse virus disease	0	0	
Malaria	5	0	
St. Louis encephalitis virus disease	0	0	
Zika virus infection	0	0	
West Nile virus infection	0	0	

ecies name Diseases associated		Summit County	Ohio
Mosquito species			
Aedes albopictus	Chikungunya, dengue fever, yellow fever	4	1,717
Aedes triseriatus	Aedes triseriatus La Crosse encephalitis		712
Coquillettidia perturbans	Eastern equine encephalitis, West Nile virus	772	4,110
ick species			
Amblyomma americanum	Ehrlichiosis, tularemia, red meat allergy	0	143
Dermacentor variabilis Rocky Mountain spotted fever, tularemia		11	656
Ixodes scapularis Lyme disease, Babesiosis, anaplasmosis		9	176
Ixodes scapularis Source: Ohio Department of Health (Identific	Lyme disease, Babesiosis, anaplasmosis ation via mailed specimens, emailed photos and iNaturalist observations)	9	

Table 5. Reporte	ed Aseptic/Viral Meningitis Cases in Summit
County in 2023 (confirmed & probable)

1	-
1	2
0	2
0	2
0	2
1	3
-	-
-	-
-	-
-	-
-	-
-	-
	1 0 0

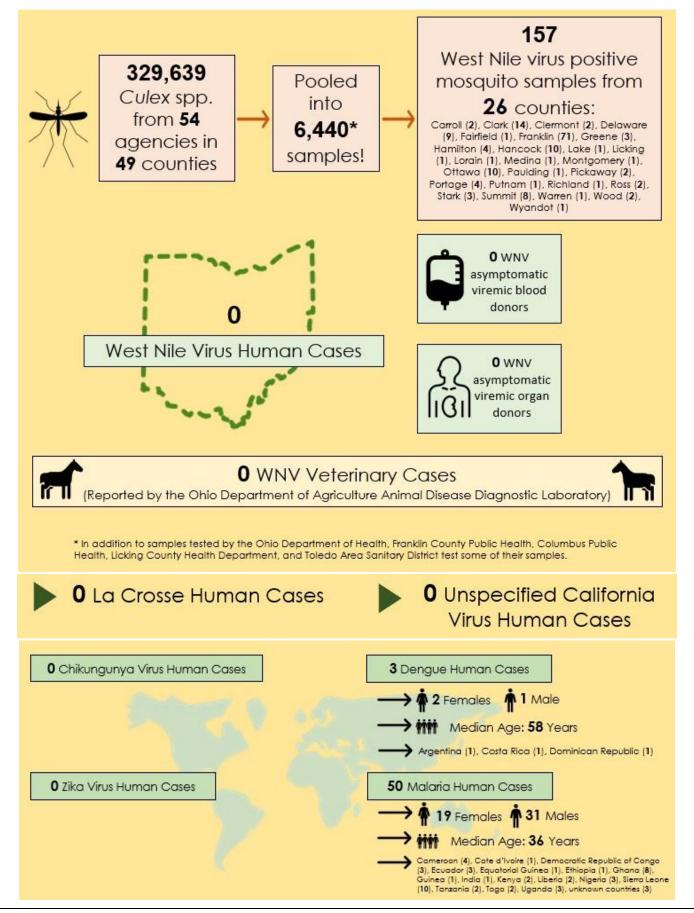
Source: Ohio Disease Reporting System (ODRS)

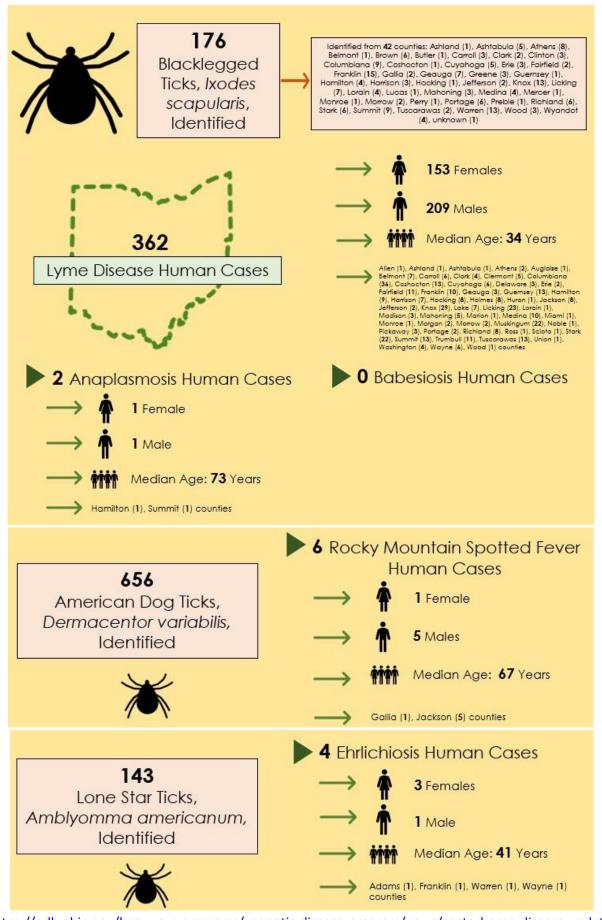
Reported aseptic/viral meningitis cases (Table 5): Prior to the reporting season, there was 1 reported cases of aseptic meningitis, and 1 confirmed or probable cases was reported during weeks 9 and 10. Aseptic/viral meningitis is the most common type of meningitis and occurs predominately in the summer and fall. While most aseptic/viral meningitis cases are due to gastrointestinal or respiratory viruses, similar symptoms may be present with arthropod-borne diseases.

Mosquito testing by the Ohio Department of Health:

Based on the ODH mosquito testing summary released on August 3, 2023, 34,833 mosquitoes were collected as 844 pooled samples throughout Summit County. Of the pooled samples, 8 were positive for West Nile Virus.

Table 6. Mosquito Testing in Summit County (samples processed by noon on 8/3/2023)					
Mosquitoes identified 34,833					
Pooled samples tested 844					
Positive WNV pooled samples 8					
Note: All mosquitoes pools tested were <i>Culex spp</i> .					





Source: https://odh.ohio.gov/know-our-programs/zoonotic-disease-program/news/vectorborne-disease-update

Special note for travelers:

Ohioans traveling to areas where local transmission is occurring should be aware of the ongoing situation and make every effort to avoid mosquito bites. Additional information can be found from the <u>Centers for Disease Control and Prevention (CDC)'s Travelers' Health</u> and <u>Pan-American Health Organization</u> websites.

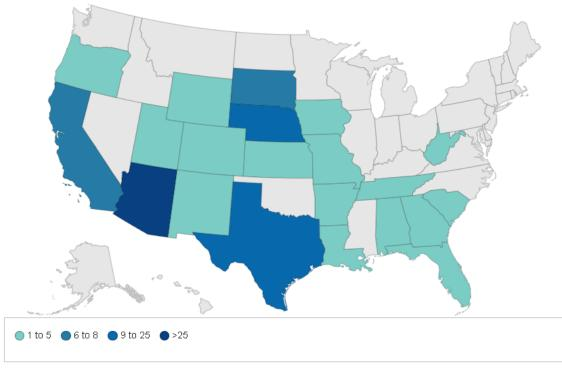
UNITED STATES SURVEILLANCE

Table 7. Reported Vector Borne disease in the United States, 2023

Disease	Weeks 9 and 10 (7/16 to 7/29)	2023 (as of 7/29) Cumulative				
Babesiosis	204	1,093				
Chikungunya	1	47				
Dengue (includes dengue-like illness)	4	249				
Eastern equine encephalitis	0	1				
Ehrlichiosis / anaplasmosis	533	4,801				
Jamestown Canyon virus disease	0	1				
LaCrosse virus disease	1	3				
Lyme Disease	Not reported weekly by C	Not reported weekly by CDC				
Malaria	38	928				
Powassan virus disease	0	7				
Spotted fever rickettsiosis	Not reported weekly by C	DC				
St. Louis encephalitis virus disease	0	1				
West Nile virus infection	18	92				
Zika virus infection, non-congenital	0	3				
Note: Data is provisional and subject to change	<u>.</u>					

Source: https://wonder.cdc.gov/nndss/nndss_weekly_tables_menu.asp

Figure 1. West Nile virus activity by state – United States, 2023 (as of August 8, 2023)



Source: https://www.cdc.gov/westnile/statsmaps/current-season-data.html

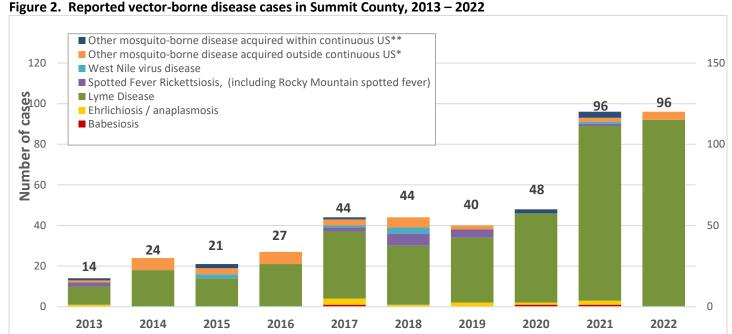
TRENDS IN VECTOR BORNE DISEASE IN SUMMIT COUNTY, 2013 - 2022

Table 8 provides data on the vector borne disease that were reported in Summit County from 2013 to 2022. The vector for Lyme disease, the blacklegged tick (Ixodes scapularis), was first identified in Ohio in 1989, but populations did not begin to increase dramatically until 2009. The blacklegged tick is now established throughout eastern and southern Ohio, and has been collected in all of Ohio's 88 counties.

Other notable events in vector borne disease surveillance were the increase in Chikungunya cases in 2014 (reported as other arthropod-borne diseases) and the Zika virus disease epidemic of 2016. Increases in Ehrlichiosis and spotted fever rickettsiosis were observed from 2017 to 2019. The incidence of other vector-borne diseases, including West Nile virus disease and other tick-borne illness have remained consistently low.

Table 8. Reported vector-borne disease cases in Summit County, 1/1/2013 - 12/31/2022

	2013	2014	2015	2016	2017	2018	2019	2020	2021	2022
Babesiosis	0	0	0	0	1	0	0	1	1	0
Ehrlichiosis / anaplasmosis	1	0	0	0	3	1	2	1	2	0
Lyme Disease	9	18	14	21	33	29	32	44	86	92
Spotted Fever Rickettsiosis, (including Rocky										
Mountain spotted fever)	2	0	0	0	2	6	4	0	1	0
West Nile virus disease	0	0	2	0	1	3	0	0	1	0
Other mosquito-borne disease acquired										
outside continuous US*	1	6	3	6	3	5	2	0	2	4
Other mosquito-borne disease acquired										
within continuous US**	1	0	2	0	1	0	0	2	3	0
	14	24	21	27	44	44	40	48	96	96



Notes: * Includes imported cases of malaria, chikungunya, dengue, and Zika virus infection

** Includes LaCrosse virus disease and St. Louis encephalitis virus disease

Data Source: Ohio Disease Reporting System

About this report: Reporting agencies include Summit County hospital laboratories and the Ohio Department of Health. Vector-borne disease case data for Summit County are obtained from the Ohio Disease Reporting System.

Many thanks to all agencies who report vector-borne disease data weekly.

Reporting from participants may not be complete each week. Numbers may change as updated reports are received. For questions, please contact Julie Zidones (JZidones@schd.org) or the Summit County Public Health Communicable Disease Unit (330-375-2662). This report was issued on **August 11, 2023**.