

# Vector Borne Disease 2023 Surveillance Report

Summit County Public Health



Report Weeks 21 and 22 (October 8 to October 21, 2023) MMWR Weeks 41 and 42

This report will be issued from June through October of each year (or later if West Nile Virus disease is still a concern). Surveillance will include human and veterinary cases and testing of mosquito pools in Summit County. It will also include updates from Ohio and around the nation. It will include vector-borne diseases besides West Nile Virus.

## SUMMIT COUNTY SURVEILLANCE

**Reported Vector-borne diseases in 2023 (Table 3):** As of October 21, there have been 166 reported cases of Lyme disease; 32 are confirmed and 129 are suspected status. Within this reporting period, 1 probable case of West Nile Virus has been reported. In addition there are also 2 confirmed cases and 1 suspected case of Ehrlichiosis / anaplasmosis, 1 suspected case of Dengue (imported), 1 confirmed and 1 suspected case of Babesiosis, 1 probable and 1 suspected case of Rocky Mountain spotted fever and 6 confirmed cases of Malaria (imported) among Summit County residents.

	Confirmed	Probable	Suspected	Notes
Tick-borne diseases:				
Babesiosis	1	0	1	
Ehrlichiosis / anaplasmosis	2	0	1	
Lyme disease	32	5	129	
Powassan virus disease	0	0	0	
Rocky Mountain spotted fever	0	1	1	
Mosquito-borne diseases:				
Chikungunya	0	0	0	
Dengue	0	0	1	Associated with international travel.
Eastern equine encephalitis	0	0	0	
LaCrosse virus disease	0	0	0	
Malaria	6	0	0	Associated with international travel.
St. Louis encephalitis virus disease	0	0	0	
Zika virus infection	0	0	0	
West Nile virus infection	0	1	0	

Source: Ohio Disease Reporting System (ODRS); only confirmed, probable, and suspected cases are included.

\*\*Data in Table 2 and Table 3 are based on the laboratory information submitted by participating Summit County Hospital Laboratories. While a test associated with West Nile Virus (WNV) may be positive, it does not directly confirm an active human case. More information regarding laboratory testing for WNV can be found here: <a href="https://www.cdc.gov/westnile/healthcareproviders/healthCareProviders-Diagnostic.html">https://www.cdc.gov/westnile/healthcareproviders/healthCareProviders-Diagnostic.html</a>\*\* **West Nile virus testing (Table 1):** During surveillance period weeks 21 and 22, there were 12 laboratory tests for West Nile Virus ordered by Summit County hospitals, none of the results were positive.

Week(s)	# of WNV tests ordered this period	# of positive WNV tests this period	Cumulative # of tests ordered this season	Cumulative # of positive tests this season	Percentage of positive tests this season
Weeks 1 & 2: 5/21 to 6/3	3	1	3	1	33.3%
Weeks 3 & 4: 6/4 to 6/17	5	0	8	1	12.5%
Weeks 5 & 6: 6/18 to 7/1	4	0	12	1	8.3%
Weeks 7 & 8: 7/2 to 7/15	14	1	26	2	7.7%
Weeks 9 & 10: 7/16 to 7/29	7	0	33	2	6.1%
Weeks 11 & 12: 7/30 to 8/12	4	0	37	2	5.4%
Weeks 13 & 14: 8/13 to 8/26	1	0	38	2	5.3%
Weeks 15 & 16: 8/27 to 9/9	4	0	42	2	4.8%
Weeks 17 & 18: 9/10 to 9/23	6	2	48	4	8.3%
Weeks 19 & 20: 9/24 to 10/7	12	0	60	4	6.7%
Weeks 21 & 22: 10/8 to 10/21	12	0	72	4	5.4%

Note: Reporting may not be completed each week. Numbers will be updated when reports are received

Lyme disease testing (Table 2): There were 41 diagnostic test series performed for Lyme disease during Weeks 21 and 22. 4 tests were positive. For information about Diagnosis and Testing, visit this link: https://www.cdc.gov/lyme/diagnosistesting/index.html.

Week(s)	# of Lyme tests ordered this period	# of positive Lyme tests this period	Cumulative # of tests ordered this season	Cumulative # of positive tests this season	Percentage of positive tests this season
Weeks 1 & 2: 5/21 to 6/3	39	13	39	13	33.3%
Weeks 3 & 4: 6/4 to 6/17	81	11	120	24	20.0%
Weeks 5 & 6: 6/18 to 7/1	103	10	223	34	15.2%
Weeks 7 & 8: 7/2 to 7/15	108	13	331	47	14.2%
Weeks 9 & 10: 7/16 to 7/29	110	14	441	61	13.8%
Weeks 11 & 12: 7/30 to 8/12	112	17	553	78	14.1%
Weeks 13 & 14: 8/13 to 8/26	88	13	641	91	14.2%
Weeks 15 & 16: 8/27 to 9/9	55	2	696	93	13.4%
Weeks 17 & 18: 9/10 to 9/23	58	7	754	100	13.3%
Weeks 19 & 20: 9/24 to 10/7	56	11	810	111	13.7%
Weeks 21 & 22: 10/8 to 10/21	41	4	851	115	13.5%

Note: Reporting may not be completed each week. Numbers will be updated when reports are received

Species name	Diseases associated	Summit County	Ohio	
Mosquito species				
Aedes albopictus	Chikungunya, dengue fever, yellow fever	6	6,775	
Aedes triseriatus	La Crosse encephalitis	192	1,887	
Coquillettidia perturbans	urbans Eastern equine encephalitis, West Nile virus		4,745	
Tick species				
Amblyomma americanum	Ehrlichiosis, tularemia, red meat allergy	0	1,176	
Dermacentor variabilis	Dermacentor variabilis Rocky Mountain spotted fever, tularemia		839	
Ixodes scapularis Lyme disease, Babesiosis, anaplasmosis		9	334	

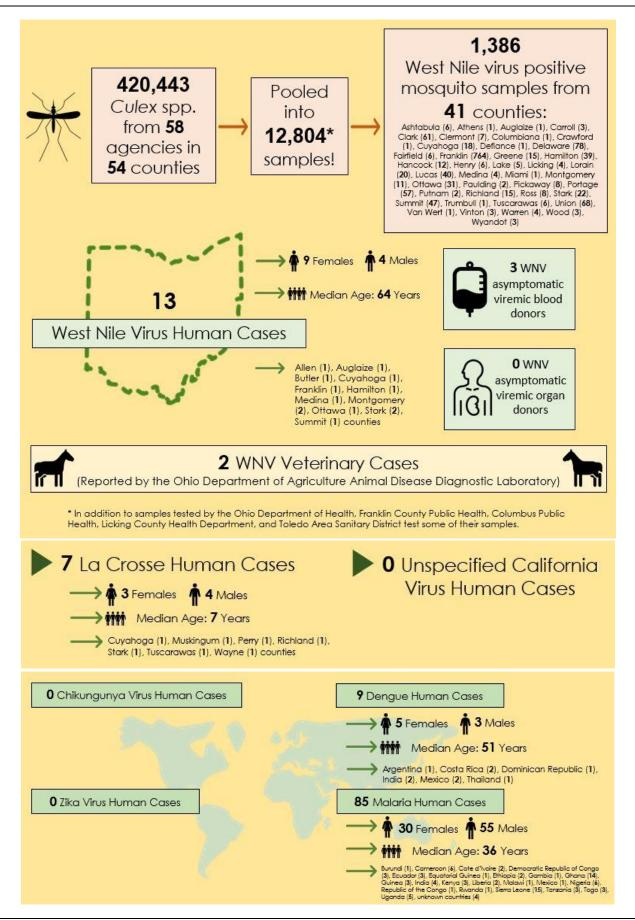
Table 5. Reported Aseptic/Viral Meningitis Cases in Summit County in 2023 (confirmed & probable)						
Reporting Week(s)	Cases reported this period	Cumulative cases for the season				
Aseptic meningitis cases reported prior to season (1/1 to 5/20/2023)	1	-				
Weeks 1 & 2: 5/21 to 6/3	1	2				
Weeks 3 & 4: 6/4 to 6/17	0	2				
Weeks 5 & 6: 6/18 to 7/1	0	2				
Weeks 7 & 8: 7/2 to 7/15	0	2				
Weeks 9 & 10: 7/16 to 7/29	1	3				
Weeks 11 & 12: 7/30 to 8/12	0	3				
Weeks 13 & 14: 8/13 to 8/26	0	3				
Weeks 15 & 16: 8/27 to 9/9	1	4				
Weeks 17 & 18: 9/10 to 9/23	0	4				
Weeks 19 & 20: 9/24 to 10/7	0	4				
Weeks 21 & 22: 10/8 to 10/21	2	6				
Source: Ohio Disease Reporting System (O	DRS)					

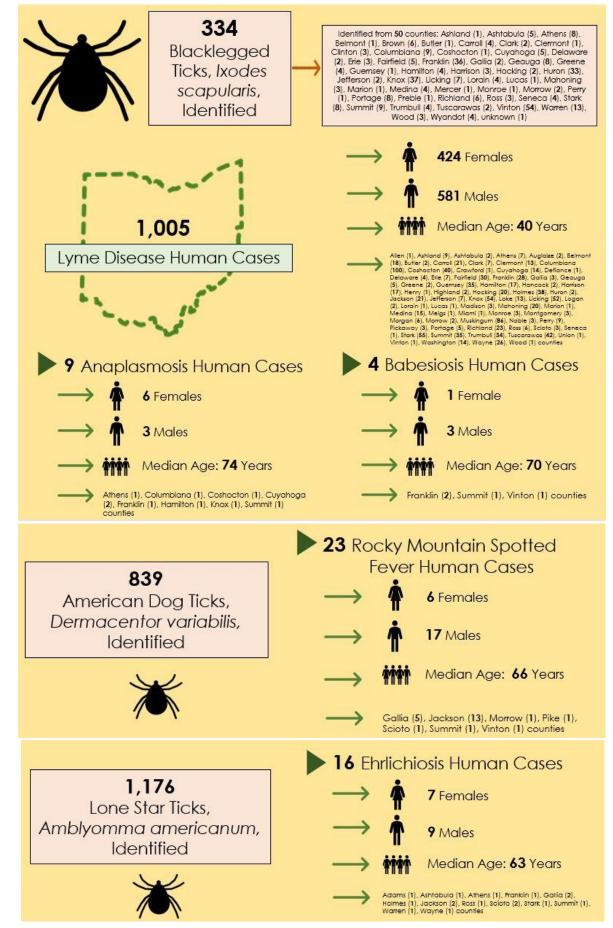
**Reported aseptic/viral meningitis cases (Table 5):** Prior to the reporting season, there was 1 reported case of aseptic meningitis, and 2 cases were reported during weeks 21 and 22. Aseptic/viral meningitis is the most common type of meningitis and occurs predominately in the summer and fall. While most aseptic/viral meningitis cases are due to gastrointestinal or respiratory viruses, similar symptoms may be present with arthropod-borne diseases.

## Mosquito testing by the Ohio Department of Health:

Based on the ODH mosquito testing summary released on October 19, 2023, 43,533 mosquitoes were collected as 1,255 pooled samples throughout Summit County. Of the pooled samples, 47 were positive for West Nile Virus.

Table 6. Mosquito Testing in Summit County (samplesprocessed by noon on 10/19/2023)					
Mosquitoes identified 43,533					
Pooled samples tested	1,255				
Positive WNV pooled samples					
Note: All mosquitoes pools tested were Culex spp.					





Source: <u>https://odh.ohio.gov/know-our-programs/zoonotic -disease-program/news/vectorborne-disease-update</u>

Summit County 2023 Vector Borne Surveillance Report, Weeks 21 and 22

# Special note for travelers:

Ohioans traveling to areas where local transmission is occurring should be aware of the ongoing situation and make every effort to avoid mosquito bites. Additional information can be found from the <u>Centers for Disease Control and</u> <u>Prevention (CDC)'s Travelers' Health</u> and <u>Pan-American Health Organization</u> websites.

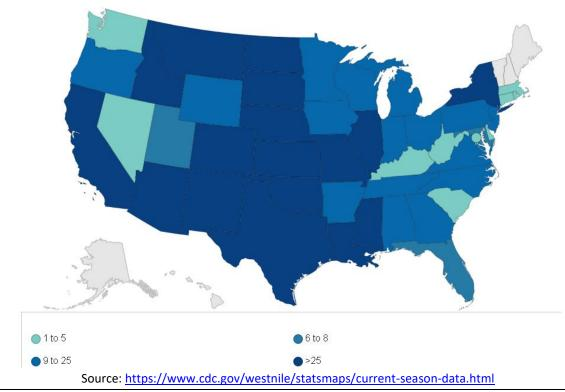
## UNITED STATES SURVEILLANCE

## Table 7. Reported Vector Borne disease in the United States, 2023

Disease	Weeks 21 and 22 (10/8 to 10/21)	2023 (as of 10/21) Cumulative
Babesiosis	35	2,771
Chikungunya	1	75
Dengue (includes dengue-like illness)	6	914
Eastern equine encephalitis	0	7
Ehrlichiosis / anaplasmosis	82	6,439
Jamestown Canyon virus disease	0	12
LaCrosse virus disease	1	20
Lyme Disease	Not reported weekly by C	DC
Malaria	32	1,726
Powassan virus disease	1	30
Spotted fever rickettsiosis	Not reported weekly by C	DC
St. Louis encephalitis virus disease	0	8
West Nile virus infection	12	1,070
Zika virus infection, non-congenital	0	4
Note: Data is provisional and subject to change		

## Source: <a href="https://wonder.cdc.gov/nndss/nndss\_weekly\_tables\_menu.asp">https://wonder.cdc.gov/nndss/nndss\_weekly\_tables\_menu.asp</a>

## Figure 1. West Nile virus activity by state – United States, 2023 (as of October 24, 2023)



Summit County 2023 Vector Borne Surveillance Report, Weeks 21 and 22

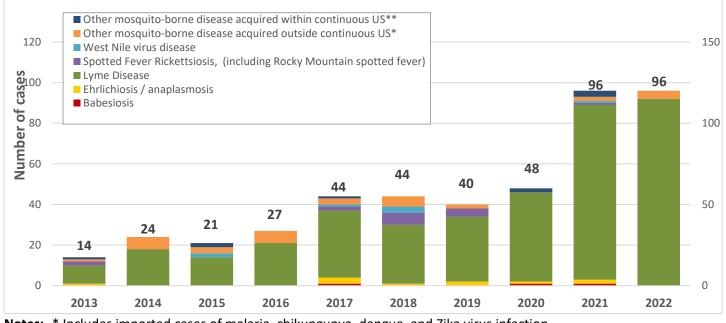
Table 8 provides data on the vector borne disease that were reported in Summit County from 2013 to 2022. The vector for Lyme disease, the blacklegged tick (*Ixodes scapularis*), was first identified in Ohio in 1989, but populations did not begin to increase dramatically until 2009. The blacklegged tick is now established throughout eastern and southern Ohio, and has been collected in all of Ohio's 88 counties.

Other notable events in vector borne disease surveillance were the increase in Chikungunya cases in 2014 (reported as other arthropod-borne diseases) and the Zika virus disease epidemic of 2016. Increases in Ehrlichiosis and spotted fever rickettsiosis were observed from 2017 to 2019. The incidence of other vector-borne diseases, including West Nile virus disease and other tick-borne illness have remained consistently low.

	2013	2014	2015	2016	2017	2018	2019	2020	2021	2022
Babesiosis	0	0	0	0	1	0	0	1	1	0
Ehrlichiosis / anaplasmosis	1	0	0	0	3	1	2	1	2	0
Lyme Disease	9	18	14	21	33	29	32	44	86	92
Spotted Fever Rickettsiosis, (including Rocky										
Mountain spotted fever)	2	0	0	0	2	6	4	0	1	0
West Nile virus disease	0	0	2	0	1	3	0	0	1	0
Other mosquito-borne disease acquired										
outside continuous US*	1	6	3	6	3	5	2	0	2	4
Other mosquito-borne disease acquired										
within continuous US**	1	0	2	0	1	0	0	2	3	0
	14	24	21	27	44	44	40	48	96	96

Table 8. Reported vector-borne disease cases in Summit County, 1/1/2013 - 12/31/2022

Figure 2. Reported vector-borne disease cases in Summit County, 2013 – 2022



**Notes:** \* Includes imported cases of malaria, chikungunya, dengue, and Zika virus infection \*\* Includes Lacrosse virus disease and St. Louis encephalitis virus disease **Data Source:** Ohio Disease Reporting System **About this report:** Reporting agencies include Summit County hospital laboratories and the Ohio Department of Health. Vector-borne disease case data for Summit County are obtained from the Ohio Disease Reporting System.

#### Many thanks to all agencies who report vector-borne disease data weekly.

Reporting from participants may not be complete each week. Numbers may change as updated reports are received. For questions, please contact Julie Zidones (JZidones@schd.org) or the Summit County Public Health Communicable Disease Unit (330-375-2662). This report was issued on **October 27, 2023**.