

Vector Borne Disease 2023 Surveillance Report

Summit County Public Health



Report Weeks 13 and 14 (August 13 to August 26, 2023)
MMWR Weeks 33 and 34

This report will be issued from June through October of each year (or later if West Nile Virus disease is still a concern). Surveillance will include human and veterinary cases and testing of mosquito pools in Summit County. It will also include updates from Ohio and around the nation. It will include vector-borne diseases besides West Nile Virus.

SUMMIT COUNTY SURVEILLANCE

Reported Vector-borne diseases in 2023 (Table 3): As of August 26, there were 157 reported cases of Lyme disease; 28 were confirmed and 125 were suspected status. There were also 2 reported cases of Ehrlichiosis / anaplasmosis, 1 suspected case of Dengue (imported), 1 confirmed case of Babesiosis, 1 probable case of Rocky Mountain spotted fever and 5 confirmed cases of Malaria (imported) among Summit County residents.

	Confirmed	Probable	Suspected	Notes
Tick-borne diseases:				
Babesiosis	1	0	1	
Ehrlichiosis / anaplasmosis	1	0	1	
Lyme disease	28	4	125	
Powassan virus disease	0	0	0	
Rocky Mountain spotted fever	0	1	0	
Mosquito-borne diseases:				
Chikungunya	0	0	0	
Dengue	0	0	1	Associated with international travel.
Eastern equine encephalitis	0	0	0	
LaCrosse virus disease	0	0	0	
Malaria	5	0	0	Associated with international travel.
St. Louis encephalitis virus disease	0	0	0	
Zika virus infection	0	0	0	
West Nile virus infection	0	0	0	

https://www.cdc.gov/westnile/healthcareproviders/healthCareProviders-Diagnostic.html**

^{**}Data in Table 2 and Table 3 are based on the laboratory information submitted by participating Summit County
Hospital Laboratories. While a test associated with West Nile Virus (WNV) may be positive, it does not directly
confirm an active human case. More information regarding laboratory testing for WNV can be found here:

West Nile virus testing (Table 1): During surveillance period weeks 13 and 14, there was 1 laboratory test for West Nile Virus ordered by Summit County hospitals, the result was negative. (All positive test results this season have not been associated with an active human case).

Week(s)	# of WNV tests ordered this period	# of positive WNV tests this period	Cumulative # of tests ordered this season	Cumulative # of positive tests this season	Percentage of positive tests this season
Weeks 1 & 2: 5/21 to 6/3	3	1	3	1	33.3%
Weeks 3 & 4: 6/4 to 6/17	5	0	8	1	12.5%
Weeks 5 & 6: 6/18 to 7/1	4	0	12	1	8.3%
Weeks 7 & 8: 7/2 to 7/15	14	1	26	2	7.7%
Weeks 9 & 10: 7/16 to 7/29	7	0	33	2	6.1%
Weeks 11 & 12: 7/30 to 8/12	4	0	37	2	5.4%
Weeks 13 & 14: 8/13 to 8/26	1	0	38	2	5.3%
Weeks 15 & 16: 8/27 to 9/9	-	-	-	-	-
Weeks 17 & 18: 9/10 to 9/23	-	-	-	-	-
Weeks 19 & 20: 9/24 to 10/7	-	-	-	-	-
Weeks 21 & 22: 10/8 to 10/21	-	-	-	-	-

Lyme disease testing (Table 2): There were 88 diagnostic test series performed for Lyme disease during Weeks 13 and 14. 13 tests were positive and one additional test is pending. For information about Diagnosis and Testing, visit this link: https://www.cdc.gov/lyme/diagnosistesting/index.html.

Week(s)	# of Lyme tests ordered this period	# of positive Lyme tests this period	Cumulative # of tests ordered this season	Cumulative # of positive tests this season	Percentage of positive tests this season
Weeks 1 & 2: 5/21 to 6/3	39	13	39	13	33.3%
Weeks 3 & 4: 6/4 to 6/17	81	11	120	24	20.0%
Weeks 5 & 6: 6/18 to 7/1	103	10	223	34	15.2%
Weeks 7 & 8: 7/2 to 7/15	108	13	331	47	14.2%
Weeks 9 & 10: 7/16 to 7/29	110	14	441	61	13.8%
Weeks 11 & 12: 7/30 to 8/12	112	17	553	78	14.1%
Weeks 13 & 14: 8/13 to 8/26	88	13	641	91	14.2%
Weeks 15 & 16: 8/27 to 9/9	-	-	-	-	-
Weeks 17 & 18: 9/10 to 9/23	-	-	-	-	-
Weeks 19 & 20: 9/24 to 10/7	-	-	-	-	-
Weeks 21 & 22: 10/8 to 10/21	-	-	-	-	-

Species name	Diseases associated	Summit County	Ohio	
Mosquito species				
Aedes albopictus	Chikungunya, dengue fever, yellow fever	4	3,159	
Aedes triseriatus La Crosse encephalitis		122	1,026	
Coquillettidia perturbans	Eastern equine encephalitis, West Nile virus	916	4,367	
Fick species				
Amblyomma americanum	Ehrlichiosis, tularemia, red meat allergy	0	144	
Dermacentor variabilis Rocky Mountain spotted fever, tularemia		11	799	
Ixodes scapularis Lyme disease, Babesiosis, anaplasmosis		9	202	
Source: Ohio Department of Health (Identific	ation via mailed specimens, emailed photos and iNaturalist observations)	•		

Table 5. Reported Aseptic/Viral Meningitis Cases in Summit
County in 2023 (confirmed & probable)

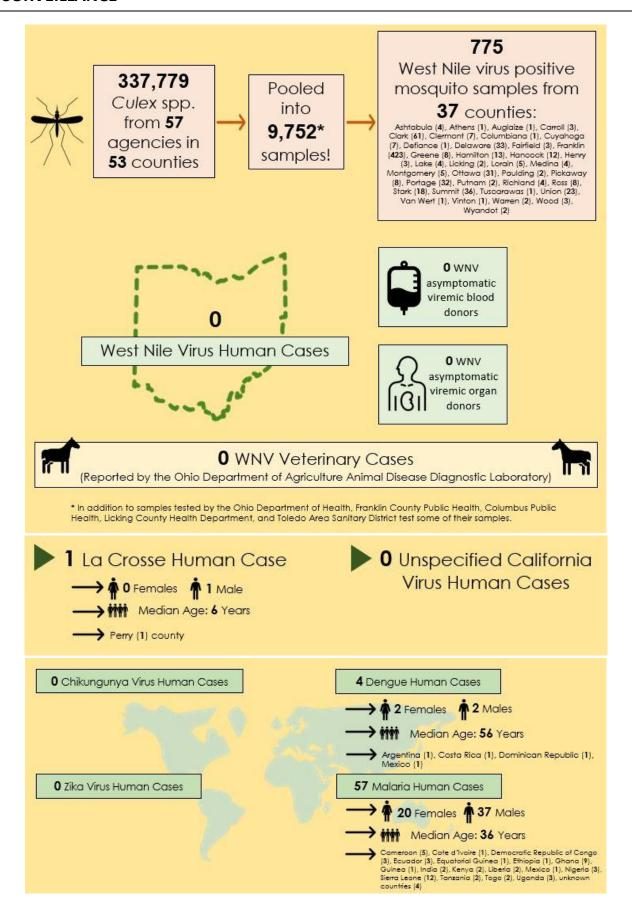
Reporting Week(s)	Cases reported this period	Cumulative cases for the season					
Aseptic meningitis cases reported prior to season (1/1 to 5/20/2023)	1	-					
Weeks 1 & 2: 5/21 to 6/3	1	2					
Weeks 3 & 4: 6/4 to 6/17	0	2					
Weeks 5 & 6: 6/18 to 7/1	0	2					
Weeks 7 & 8: 7/2 to 7/15	0	2					
Weeks 9 & 10: 7/16 to 7/29	1	3					
Weeks 11 & 12: 7/30 to 8/12	0	3					
Weeks 13 & 14: 8/13 to 8/26	0	3					
Weeks 15 & 16: 8/27 to 9/9	-	-					
Weeks 17 & 18: 9/10 to 9/23	-	-					
Weeks 19 & 20: 9/24 to 10/7	-	-					
Weeks 21 & 22: 10/8 to 10/21	-	-					
Source: Ohio Disease Reporting System (ODRS)							

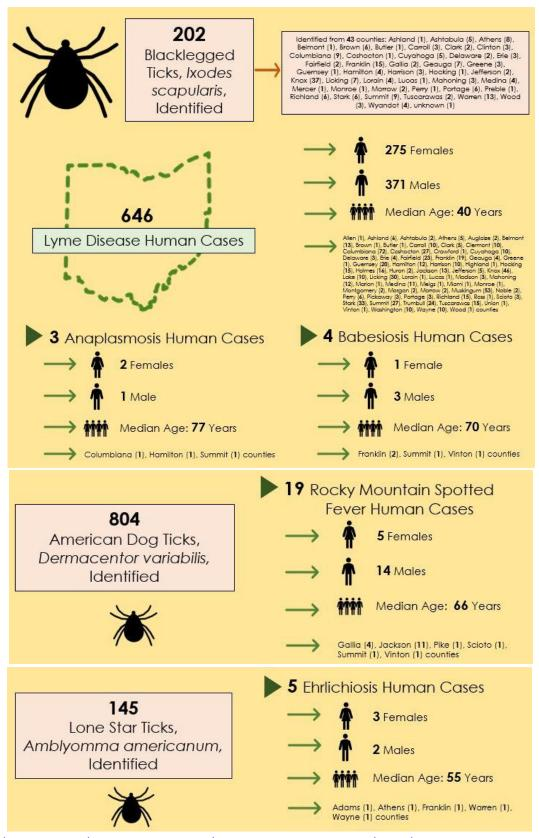
Reported aseptic/viral meningitis cases (Table 5): Prior to the reporting season, there was 1 reported case of aseptic meningitis, and no confirmed or probable cases were reported during weeks 13 and 14. Aseptic/viral meningitis is the most common type of meningitis and occurs predominately in the summer and fall. While most aseptic/viral meningitis cases are due to gastrointestinal or respiratory viruses, similar symptoms may be present with arthropod-borne diseases.

Mosquito testing by the Ohio Department of Health:

Based on the ODH mosquito testing summary released on August 24, 2023, 40,053 mosquitoes were collected as 1,154 pooled samples throughout Summit County. Of the pooled samples, 36 were positive for West Nile Virus.

Table 6. Mosquito Testing in Summit County (samples processed by noon on 8/24/2023)					
Mosquitoes identified	40,053				
Pooled samples tested 1,154					
Positive WNV pooled samples 36					
Note: All mosquitoes pools tested were <i>Culex spp.</i>					





Source: https://odh.ohio.gov/know-our-programs/zoonotic-disease-program/news/vectorborne-disease-update

Special note for travelers:

Ohioans traveling to areas where local transmission is occurring should be aware of the ongoing situation and make every effort to avoid mosquito bites. Additional information can be found from the <u>Centers for Disease Control and Prevention (CDC)'s Travelers' Health</u> and <u>Pan-American Health Organization</u> websites.

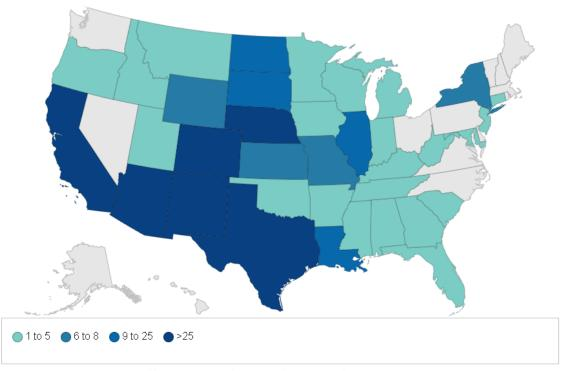
UNITED STATES SURVEILLANCE

Table 7. Reported Vector Borne disease in the United States, 2023

Disease	Weeks 13 and 14 (8/13 to 8/26)	2023 (as of 8/26) Cumulative
Babesiosis	166	2,038
Chikungunya	1	57
Dengue (includes dengue-like illness)	9	452
Eastern equine encephalitis	0	3
Ehrlichiosis / anaplasmosis	229	6,345
Jamestown Canyon virus disease	0	4
LaCrosse virus disease	0	7
Lyme Disease	Not reported weekly by C	DC
Malaria	45	1,211
Powassan virus disease	0	20
Spotted fever rickettsiosis	Not reported weekly by C	DC
St. Louis encephalitis virus disease	0	1
West Nile virus infection	26	453
Zika virus infection, non-congenital	0	3
Note: Data is provisional and subject to change		

Source: https://wonder.cdc.gov/nndss/nndss_weekly_tables_menu.asp

Figure 1. West Nile virus activity by state – United States, 2023 (as of August 29, 2023)



Source: https://www.cdc.gov/westnile/statsmaps/current-season-data.html

TRENDS IN VECTOR BORNE DISEASE IN SUMMIT COUNTY, 2013 - 2022

Table 8 provides data on the vector borne disease that were reported in Summit County from 2013 to 2022. The vector for Lyme disease, the blacklegged tick (Ixodes scapularis), was first identified in Ohio in 1989, but populations did not begin to increase dramatically until 2009. The blacklegged tick is now established throughout eastern and southern Ohio, and has been collected in all of Ohio's 88 counties.

Other notable events in vector borne disease surveillance were the increase in Chikungunya cases in 2014 (reported as other arthropod-borne diseases) and the Zika virus disease epidemic of 2016. Increases in Ehrlichiosis and spotted fever rickettsiosis were observed from 2017 to 2019. The incidence of other vector-borne diseases, including West Nile virus disease and other tick-borne illness have remained consistently low.

Table 8. Reported vector-borne disease cases in Summit County, 1/1/2013 - 12/31/2022

	2013	2014	2015	2016	2017	2018	2019	2020	2021	2022
Babesiosis		0	0	0	1	0	0	1	1	0
Ehrlichiosis / anaplasmosis		0	0	0	3	1	2	1	2	0
Lyme Disease		18	14	21	33	29	32	44	86	92
Spotted Fever Rickettsiosis, (including Rocky										
Mountain spotted fever)	2	0	0	0	2	6	4	0	1	0
West Nile virus disease	0	0	2	0	1	3	0	0	1	0
Other mosquito-borne disease acquired										
outside continuous US*	1	6	3	6	3	5	2	0	2	4
Other mosquito-borne disease acquired										
within continuous US**	1	0	2	0	1	0	0	2	3	0
	14	24	21	27	44	44	40	48	96	96

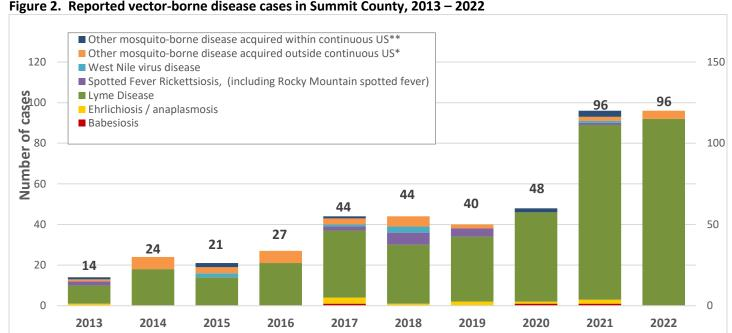


Figure 2. Reported vector-borne disease cases in Summit County, 2013 – 2022

Notes: * Includes imported cases of malaria, chikungunya, dengue, and Zika virus infection

** Includes LaCrosse virus disease and St. Louis encephalitis virus disease

Data Source: Ohio Disease Reporting System

About this report: Reporting agencies include Summit County hospital laboratories and the Ohio Department of Health. Vector-borne disease case data for Summit County are obtained from the Ohio Disease Reporting System.

Many thanks to all agencies who report vector-borne disease data weekly.

Reporting from participants may not be complete each week. Numbers may change as updated reports are received. For questions, please contact Julie Zidones (JZidones@schd.org) or the Summit County Public Health Communicable Disease Unit (330-375-2662). This report was issued on **September 5, 2023**.