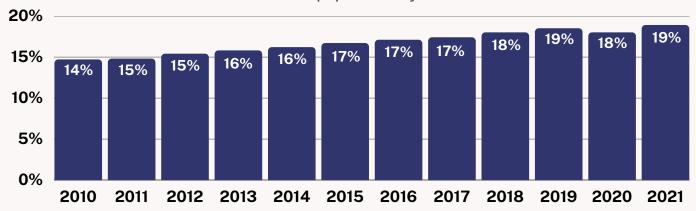
Summit County Seniors

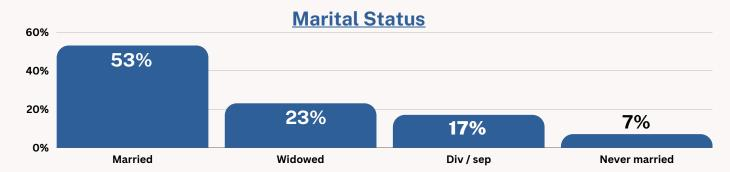
SCPH INFOGRAPHIC SERIES

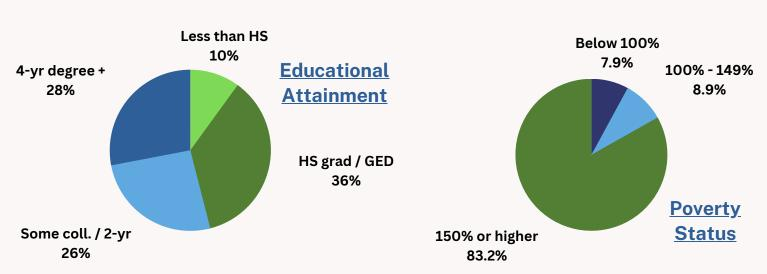
SENIORS (AGE 65+) AS A PERCENT OF THE TOTAL POPULATION

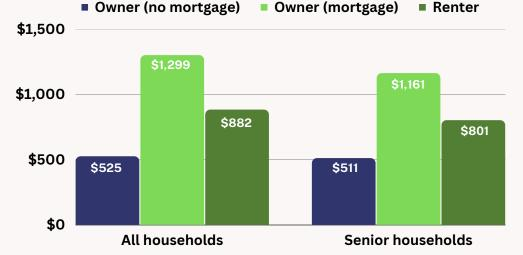
Seniors have grown from less than 15% of the population in 2010 to nearly 20% of the population by 2021



SENIOR DEMOGRAPHICS





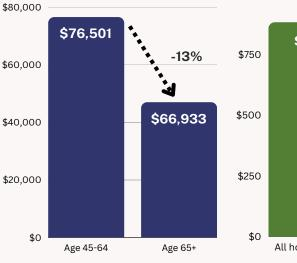


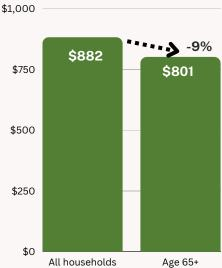
HOUSING COSTS

Even seniors who own their own homes still pay about \$525 / month in housing costs

SENIOR RENTER BURDEN

Senior median household income (blue chart) drops by 13% at retirement age, but median rent for seniors only drops by 9% at retirement age (green chart)





OTHER FACTS ABOUT SUMMIT COUNTY SENIORS



For more information, download our senior data brief:

SCPH Senior Data Brief





@SCPHOH



www.scph.org



_



(330) 923-4891

