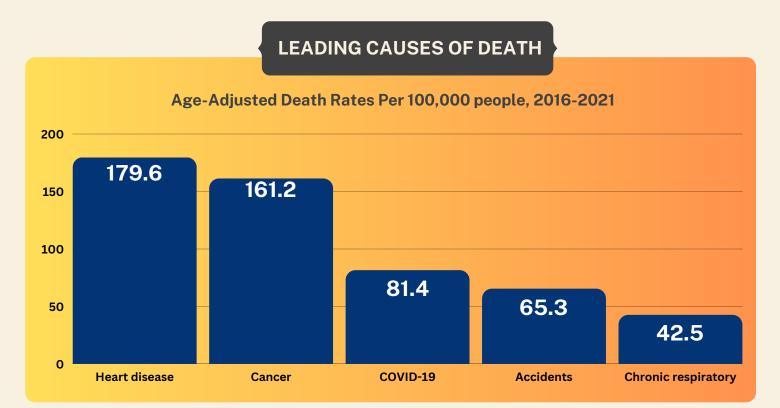
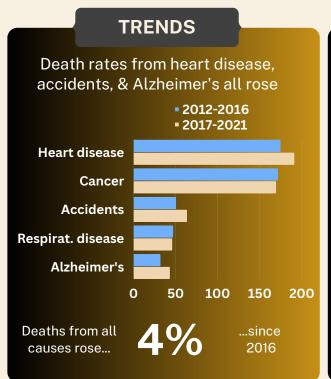
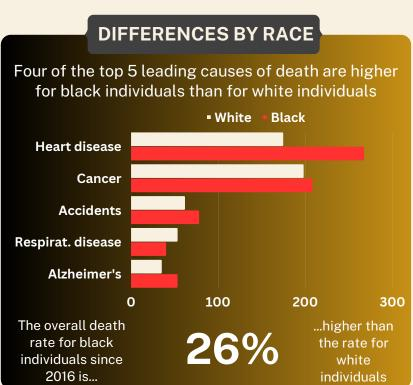
## **Death & Life Expectancy**

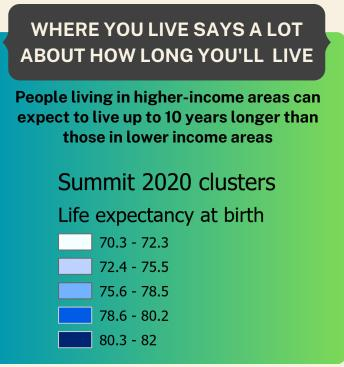
SCPH Infographic Series







## LIFE EXPECTANCY, SUMMIT CO. 2007-2021 Twinsburg Richfield Hudson Stow / Silver Lk **Cuy Falls** Cop / Bth / Fair Akron NW Mun Falls / Tall Akron Cent Akron SE Akron SW Akron S Norton Spring / Lake Barberton Cov / Grn Franklin



## THE IMPACT OF DRUGS AND COVID-19 The drug Lost due to COVID-19 ■ Lost due to excess OD deaths ■ Actual life expectancy overdose 80.0 crisis and COVID-19 79.0 lowered Summit 78.0 County's life expectancy at birth by 76.0 about two 75.0 and a half 76.4 years since 74.0 2016. 73.0 Projected life expectancy at birth without additional drug deaths or COVID-19 = 78.9 years

For more information, download our death and life expectancy data brief:

SCPH Death and Life Expectancy Data Brief





@SCPHOH



www.scph.org



(330) 923-4891



scph.org/epidemiology-biostats